




Titre de Votre Tuto

- Objet : du tuto 
- Niveau requis : 
débutant, avisé
- Commentaires : Contexte d'utilisation du sujet du tuto. 
- Débutant, à savoir : [Utiliser GNU/Linux en ligne de commande, tout commence là !](#) 😊

Introduction

Installation

Utilisation

should add `psmouse.synaptics_intertouch=1` to `GRUB_CMDLINE_LINUX` in `/etc/default/grub` , run `update-grub` as root or sudo, and reboot. ideally you wouldn't make this permanent at first, but type it in via grub menu "linux" line

you can edit that grub entry, and find the "linux vmlinuz..." line, and at the end of it add that psmouse thing then hit F10 to continue booting that entry this is temporary altering the kernel "cmdline" so if something breaks, you can just reboot. alternatively, if you add it to `/etc/default/grub` , it's permanent so if something breaks, you have to edit grub menu to remove the entry. other way around.

From:

<http://debian-facile.org/> - **Documentation - Wiki**

Permanent link:

<http://debian-facile.org/utilisateurs:tyzef:config:modifier-grub-cause-touchpad>



Last update: **19/06/2022 10:54**